

Library Sort	Product Specifications	VER	III
Library Name	Cylindrical Li-ion Rechargeable Battery	Date	2006/8/9

Cylindrical Li-ion battery Specification

Type: <u>ICR10440</u>

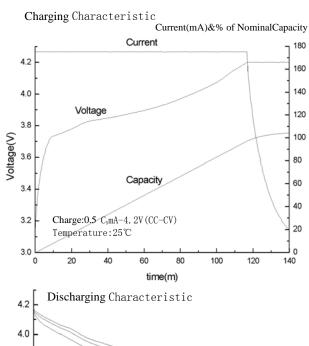
Prepared	Auditing	Approved	
Juhua He	Pengkun Gao	Dragon Lv	

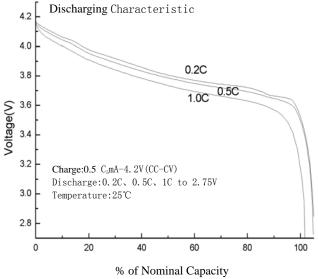


Library Sort	Product Specifications	VER	III
Library Name	Cylindrical Li-ion Rechargeable Battery	Date	2006/8/9

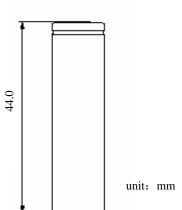
1. Primary technical Parameters

1. I illiary teen	incarr arameters		
Туре	: Rechargeable		
	Lithium-ion Cylindrical Cell		
Dimension	: Ф=10.0±0.2mm		
Diffiction	: H=44.0±0.5mm		
C₅mAh	: 300		
C ₅ mA	: 300		
Nominal Voltage	: 3.7V		
Capacity	 Nominal 300mAh Minimum 250mAh when discharged at 0.2C₅mA to 2.75V 		
Recommended Charging Conditions	: 60 ~ 300mA charge termination control parameters taper current 3mA at 4.2V		
Maximum continuous discharge current	: 600mA		
Service Life	: 300cycles (≥80% C ₅ mAh)		
Weight	: Approx.12g		
Internal Resistance	: 110mΩ max. at 1000Hz		
Charging Voltage	: 4.200±0.05V		
Ambient	: Charging : -20 \sim +45 $^{\circ}$ C		
Temperature Range	Discharging : -20 \sim +60 $^{\circ}$ C		
Tange	Storage : -5 ~+35 $^{\circ}$ C		

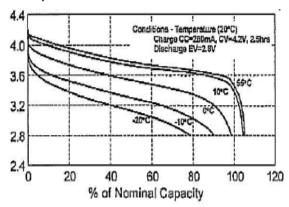








Temperature Characteristic



Note:



Library Sort	Product Specifications	VER	III
Library Name	Cylindrical Li-ion Rechargeable Battery	Date	2006/8/9

 $1 \ C_5$: the rated capacity, unit: Ah or mAh. Subject to change without prior notice

2. Performance

Test item	Test conditions	Requirements
(1)Outside	Visual check No abnormal	
Appearance		Deformation nor damage
(2)Standard test	Measurements are carried out at 20±5 ℃ and relative	
conditions	humidity of 65±20% without other specified condition.	
	Accuracy of voltmeters and ammeters used in test is	
	equal to or better than the grade 0.5.	
(3)Standard	Cells shall be charged continuously at the constant	
charge	current of 0.5 C ₅ mA to 4.2V, then charge at the	
	constant voltage of 4.2V until the end current of 3mA	
(4)Standard	Cells shall be discharged continuously at the constant	
discharge	current of 0.2 C₅mA to 2.75V	
(5)Fast charge	Cells shall be charged continuously at the constant	
	current of 1 C₅mA to 4.2V, then charge at the constant	
	voltage of 4.2V until the end current of 3mA	
(6)Open-circuit		≥3.75V
voltage (OCV)		
(7)Rated	Cells shall be charged in Item (3) and discharged in	Rated capacity:
Capacity	Item (4) within 30minutes after full charged. If the discharge duration does not reach the specified value,	≥100%C₅mAh
	the test may be repeated up to three times in total.	
(8)high-rate	Cells shall be charged in Item (3) and discharged	Discharge capacity:
discharged	continuously at the constant current of 1 C ₅ mA to 2.75V	≥95%C₅mAh
Capacity	within 30minutes after full charged. If the discharge	
	duration does not reach the specified value, the test	
	may be repeated up to three times in total.	
(9)Cycle Life	Cells shall be charged continuously at the constant	≥300 cycles
(20℃)	current of 1 C₅mA to 4.2V and discharged	
	continuously at the constant current of 1 C₅mA to	
	2.75V.A cycles defined as one charge and	
	discharge .carry out cycles until discharge capacity <80% C₅mAh	
(10)1		Discharge conseits
(10)Low	Cells shall be stored under -20°C±2°C for 16h~24h	Discharge capacity:
temperature	after charged in Item (3),then discharged at constant	≥60%C₅mAh
discharge	current of 0.2 C₅mA to 2.75V	Demociation "
(11)Storage	Cell shall be charged in Item (3) ,and stored in a	Remaining capacity
characteristics	temperature-controlled environment at 20±5°C for 28	≥90%C₅mAh
	days. After storage, cell shall be discharged in Item (4)	
	to obtain the remaining capacity.	

3. Mechanical test



GMBPOW[®] Guangzhou Markyn Battery Co., Ltd.

Library Sort	Product Specifications	VER	III
Library Name	Cylindrical Li-ion Rechargeable Battery	Date	2006/8/9

Test Item	Test Conditions	Requirements
(1)Vibration Test	Vibrate test sample for 90minutes per each of the three	No rupture, fire, smoke,
	mutually perpendicular axis(x,y,z)after rated charge.	Nor critical damage
	Amplitude: 0.38mm(10-30Hz); 0.19mm (30-55Hz)	≧90% C₅mAh
	Frequency: 10-55Hz(1oct/min) Direction: X, Y	
	After test, cells are discharge at constant current of 0.2I _t mA,and cycles per 1(3)and 1(4)for 3 cycles to obtain recovered capacity	
(2)Drop Test	Drop 100% charged test sample from 1 meter above	No rupture, fire, smoke,
	onto concrete board with more than 5cm thickness	Nor critical damage
	two times each for every direction after rated charge.	≧90% C₅mAh
	After test, cells are discharge at constant current of 0.2I _t mA,and cycles per 1(3)and 1(4)for 3 cycles to obtain recovered capacity	-

4. Safety Evaluation

Test Item	Test Conditions	Requirements
(1)Hot Oven	The charged batteries are to be heated in a gravity	No fire, Nor explosion
Test	convection or circulating air oven. The temperature of	
	the oven is to be raised at a rate of 5±2℃ per minute.	
	The oven is to remain for 30 minutes at 130±2℃ before	
	the test is discontinued.	
(2)Short Circuit	After fast charge at 20±2°C, Connect battery terminals	No fire, Nor explosion
Test	with electric wire (electric resistance: $50m\Omega$ or less).	
	And stop the test when the temperature of battery is	
	10℃ lower than peak temperature.	
(3)Overcharge	After discharged at 1C₅mA and to 2.75V, the batteries	No fire, Nor explosion
	shall be charged at 3C₅mA current with a voltage limit of	
	4.6V.charging is continued for 8 hours	
(4)Dip test	The charged battery shall be dipped in water for 24h in	No fire, Nor explosion
	an ambient temperature of 20℃±5℃.	

5. Charge State of Battery before shipment

To be determined (Recommendation Approx. 3.75 – 3.85V 30% charge)

6. Duration of guarantee the product

We can keep on the quality in six month.

7. Protection

When Li-ion rechargeable battery is used over the permitted voltage or current, electrolyte may



Library Sort	Product Specifications	VER	III
Library Name	Cylindrical Li-ion Rechargeable Battery	Date	2006/8/9

disassemble, and this case will affect safety performance of Li-ion rechargeable battery. So"PTC heat-fuse" and protection circuit module were used in order to prevent overcharge, overdischarge and over current.

The parameters of protection circuit module as follows:

overcharge protection voltage 4.250±0.025V

Over discharge protection voltage 2.30±0.08V

Over current protection ≤0.9A

8. Handling precautions on Lithium Ion Rechargeable Battery

To assure product safety, describe the following precautions in the instruction manual of the equipment.

! Danger

- When charging the battery, use dedicated chargers and follow the specified conditions.
- Use the battery only in the specified equipment.
- Do not connect battery directly to an electric outlet or cigarette lighter charger.
- Do not heat or throw battery into a fire.
- Do not use, leave battery close to fire or inside of a car where temperature may be above 60 ℃. Also do not charge / discharge in such conditions.
- Do not immerse, throw, and wet battery in water/ seawater.
- Do not put batteries in your pockets or a bag together with metal objects such as necklaces. Hairpins, coins, or screws. Do not store batteries with such objects.
- Do not short circuit the (+) and (-) terminals with other metals.
- Do not place battery in a device with the (+) and (-) in the wrong way around.
- Do not pierce battery with a sharp object such as a needle.
- Do not hit with a hammer, step on or throw or drop to cause strong shock.
- Do not disassemble or modify the battery.
- Do not solder a battery directly.
- Do not use a battery with serious scar or deformation.

! Warning

- Do not put battery into a micro-ware oven, dryer, or high-pressure container.
- Do not use battery with dry cells and other primary batteries, or batteries of a different package,
 type, or brand.
- Stop charging the battery if charging is not completed within the specified time.
- Stop using the battery if abnormal heat, odor, discoloration, deformation or abnormal condition is detected

During use, charge, or storage.

- Keep away from fire immediately when leakage or foul odor is detected.
- If liquid leaks onto your skin or clothes, wash well with fresh water immediately.

If liquid leaking from the battery gets into your eyes, do not rub your eyes. Wash them well with clean water and go to see a doctor immediately.

! Caution

- Store batteries out of reach of children so that they are not accidentally swallowed.
- If younger children use the battery, their guardians should explain the proper handling.
- Before using the battery, be sure to read the user's manual and cautions on handling thoroughly.



Library Sort	Product Specifications	VER	III
Library Name	Cylindrical Li-ion Rechargeable Battery	Date	2006/8/9

- Thoroughly read the user's manual for the charger before charging the battery.
- For information on installing and removing from equipment, thoroughly read the user's manual for the specific equipment.
- Batteries have life cycles. If the time that the battery powers equipment becomes much shorter than usual, the battery life is at an end. Replace the battery with a new same one.
- Remove a battery whose life cycle has expired from equipment immediately.
- When the battery is thrown away, be sure it is non-conducting by applying vinyl tape to the (+) and (-) terminals.
- When not using battery for an extended period, remove it from the equipment and store in a place with low humidity and low temperature.
- While the battery pack is charged, used and stored, keep it away from objects or materials with static electric charges.
- If the terminals of the battery become dirty, wipe with a dry clothe before using the battery.
- The battery can be used within the following temperature ranges. Do not exceed these ranges.

Charge temperature range : 0 °C to 45 °C

Discharge temperature range : -20 °C to 60 °C

(When using equipment)